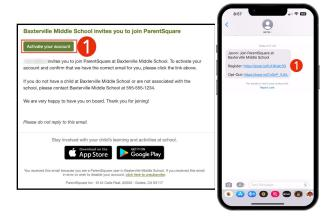
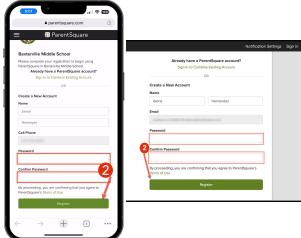
## **Parents & Guardians Getting Started Guide**

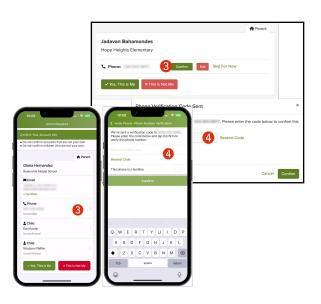
 Open the invitation email or text.
Click Activate your account or tap the link to activate your account.



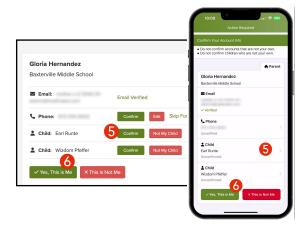


Create a Password for your ParentSquare account and click Register.

- Click Confirm for your phone number and/or email.
  A verification code will be sent to the email or phone number.
- Enter the verification code to confirm.



## ParentSquare



- Confirm your child(ren) by clicking Confirm. Use Not My Child if a child listed is not associated with your account.
- 6. Select Yes, This is Me when you have confirmed your contact information and child(ren) associated with your account.

Name misspelled or Missing a child on your account? Call our enrollment team at 888 - 846 - 2998.

Wrong email or phone number?

Follow the directions at this link to update your contact information!

Once you are logged in to ParentSquare, you will be able to access self-paced training modules, video resources and help articles to assist you with using ParentSquare.

- Click ? (Help) for help or your school contact information.
- **8.** Select **Help Articles** to learn how to use ParentSquare.



The ParentSquare apps are free and available in both the Apple iOS and Android stores.



